

NETCONG ELEMENTARY SCHOOL

2017-2018

Total students: 316

Economically Disadvantaged: 38.9%

Students with Disabilities: 19.0%

English Learners: 4.4%

County: MORRIS

District: NETCONG BORO Principal: MRS. WALSH 26 COLLEGE ROAD NETCONG, NJ 07857-1621

https://www.netcongschool.org/Page/1

(973)347-0020

Grades offered: PK-08

Student to Teacher Ratio: 13:1

Teacher Average Experience (years): 12.3

School Highlights Reported by the District

Q

- Grade 8 math was reinstated for students in grade 8 who are not ready for Algebra I.
- Students in grades 7 and 8 were permitted to participate in the Lenape Valley Regional High School Marching Band. Students in grade 8 who played an instrument had the opportunity to attend music class
- There has been an increase in writing across the curriculum.

How did students perform on assessments?

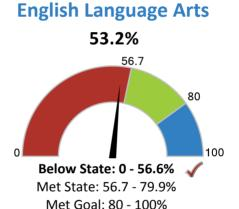
Are students at risk?

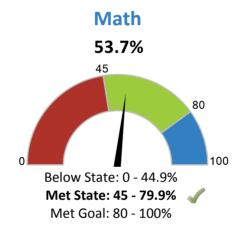
Q

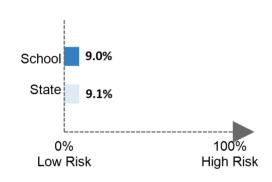
Students that met or exceeded expectations on statewide assessments

Students that were absent for 10% or more of days enrolled

Chronic Absenteeism





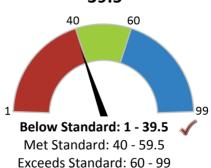


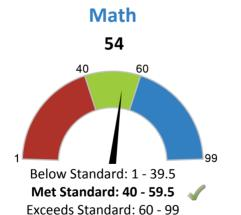
How does student growth compare to other students?

Median Student Growth Percentile

Each student gets a **student growth percentile** from 1 to 99 for English (4th to 8th grade) and Math (4th to 7th grade) that explains their progress compared to students who had similar test scores in the past. If the student growth percentiles for all students in the school are ordered from smallest to largest, the **median student growth percentile** is the percentile in the middle of that list.

English Language Arts 39.5





How to use this report?

Learn More about this school by viewing the detailed report.

Start Conversations with school community members and ask questions.

Engage with your school communities to identify where schools are doing well and where they can improve.